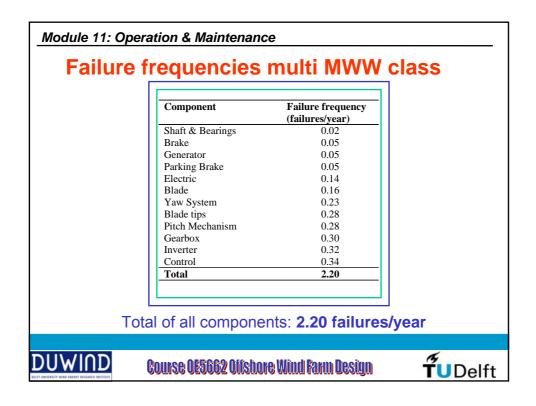
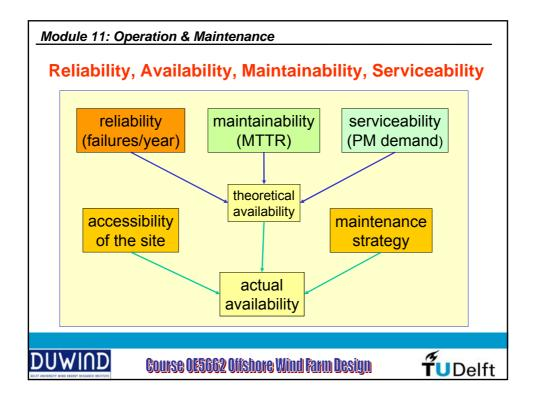
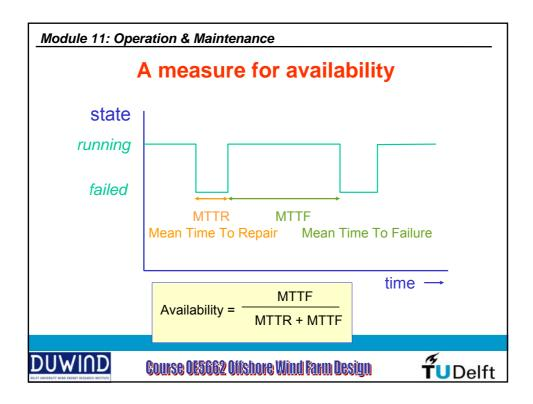
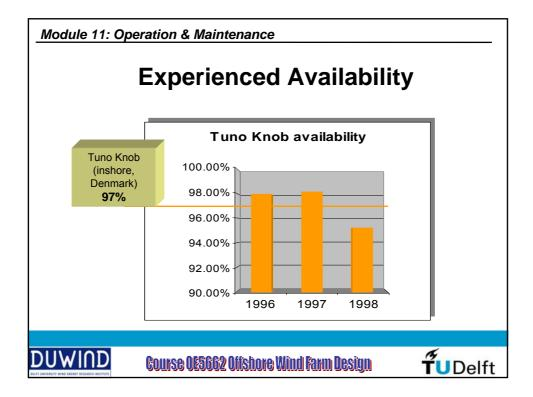


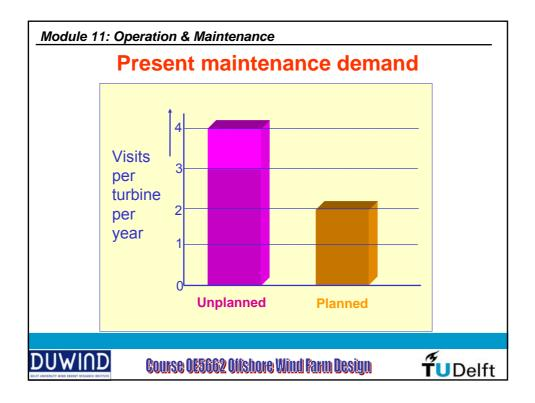
ade 0.76 0.42 0.32 tor Brake 0 0 0 0 tor Brake 0 0.30 0.03 0 ake 0.08 0 0 0 aft/Bearing 0.04 0.03 0 0 arbox 0.16 0 0.03 0 arbox 0.16 0 0.03 0.33 orlaribit 0.32 0 0.27 0.28 w System 0.32 0.23 0.08 0 uencerty 0 0 0.01 0	events/year events/year events/year Lightning 0 0.03 0 Blade 0.76 0.42 0.32 Rotor Brake 0 0 0 Brake 0.08 0 0 Strake 0.08 0 0 Staft/Bearing 0.04 0.03 0 Generator 0 0.03 0.33 Hydraulic 0.32 0 0.27 Yaw System 0.32 0.23 0.08 Anemometry 0 0 0.01 Electronics 0.04 0.42 0.33 Electric 0.20 0.69 0.30 Inverter 0 0 0 Other 0.20 0.38 0.37	Image: Construction Image: Construction		Tacke TW600	Enercon 40	Vestas V39/500
ghtning 0 0.03 0 ade 0.76 0.42 0.32 otor Brake 0 0 0 otor Brake 0 0 0 otor Brake 0 0.03 0.03 ake 0.08 0 0 aft/Bearing 0.04 0.03 0 arabox 0.16 0 0.03 orarbox 0.16 0 0.03 wsystem 0.32 0.23 0.08 memometry 0 0 0.01	Lightning 0 0.03 0 Blade 0.76 0.42 0.32 Rotor Brake 0 0 0 Pitch Mechanism 0 0.30 0.03 Brake 0.08 0 0 Shaft/Bearing 0.04 0.03 0 Gearbox 0.16 0 0.03 Generator 0 0.32 0.27 Yaw System 0.32 0.23 0.08 Anemometry 0 0 0.01 Electroics 0.04 0.42 0.33 Electroics 0.20 0.69 0.30 Inverter 0 0 0 Other 0.20 0.38 0.37	Lightning 0 0.03 0 Blade 0.76 0.42 0.32 Rotor Brake 0 0 0 Pitch Mechanism 0 0.30 0.03 Brake 0.08 0 0 Shaft/Bearing 0.04 0.03 0 Gearbox 0.16 0 0.03 Generator 0 0.27 Yaw System 0.32 0.23 0.08 Anemometry 0 0 0.01 0.01 Electric 0.33 Electric 0.33 0.33 Inverter 0 0 0.69 0.30 10	number of turbines	25	26	59
ade 0.76 0.42 0.32 tor Brake 0 0 0 0 tor Brake 0 0.30 0.03 0 ake 0.08 0 0 0 aft/Bearing 0.04 0.03 0 0 arbox 0.16 0 0.03 0 arbox 0.16 0 0.03 0.33 ofdraulic 0.32 0 0.27 0 w System 0.32 0.23 0.08 0.08	Blade 0.76 0.42 0.32 Rotor Brake 0 0 0 Pitch Mechanism 0 0.30 0.03 Brake 0.08 0 0 Shaft/Bearing 0.04 0.03 0 Generator 0 0.03 0.33 Hydraulic 0.32 0 0.27 Yaw System 0.32 0.23 0.08 Anemometry 0 0 0.01 Electronics 0.04 0.42 0.33 Electric 0.20 0.69 0.30 Inverter 0 0 0 Other 0.20 0.38 0.37	Blade 0.76 0.42 0.32 Rotor Brake 0 0 0 Pitch Mechanism 0 0.30 0.03 Brake 0.08 0 0 Shaft/Bearing 0.04 0.03 0 Generator 0 0.03 0.33 Hydraulic 0.32 0 0.27 Yaw System 0.32 0.23 0.08 Anemometry 0 0 0.01 Electroics 0.04 0.42 0.33 Electroic 0.20 0.69 0.30 Inverter 0 0 0 Other 0.20 0.38 0.37		events/year	events/year	events/year
ade 0.76 0.42 0.32 tor Brake 0 0 0 0 tor Brake 0 0.30 0.03 0 ake 0.08 0 0 0 aft/Bearing 0.04 0.03 0 0 arbox 0.16 0 0.03 0 arbox 0.16 0 0.03 0.33 ofdraulic 0.32 0 0.27 0 w System 0.32 0.23 0.08 0.08	Blade 0.76 0.42 0.32 Rotor Brake 0 0 0 Pitch Mechanism 0 0.30 0.03 Brake 0.08 0 0 Shaft/Bearing 0.04 0.03 0 Generator 0 0.03 0.33 Hydraulic 0.32 0 0.27 Yaw System 0.32 0.23 0.08 Anemometry 0 0 0.01 Electronics 0.04 0.42 0.33 Electric 0.20 0.69 0.30 Inverter 0 0 0 Other 0.20 0.38 0.37	Blade 0.76 0.42 0.32 Rotor Brake 0 0 0 Pitch Mechanism 0 0.30 0.03 Brake 0.08 0 0 Shaft/Bearing 0.04 0.03 0 Generator 0 0.03 0.33 Hydraulic 0.32 0 0.27 Yaw System 0.32 0.23 0.08 Anemometry 0 0 0.01 Electroics 0.04 0.42 0.33 Electroic 0.20 0.69 0.30 Inverter 0 0 0 Other 0.20 0.38 0.37	Lightning	· · · · · · · · · · · · · · · · · · ·		
Ch Mechanism 0 0.30 0.03 ake 0.08 0 0 aft/Bearing 0.04 0.03 0 arbox 0.16 0 0.03 merator 0 0.03 0.33 draulic 0.32 0 0.33 vdraulic 0.32 0 0.27 w System 0.32 0.23 0.08 memometry 0 0 0.01	Pitch Mechanism 0 0.30 0.03 Brake 0.08 0 0 Shaft/Bearing 0.04 0.03 0 Gearbox 0.16 0 0.03 Generator 0 0.03 0.33 Hydrallic 0.32 0 0.27 Yaw System 0.32 0.23 0.00 Anemometry 0 0 0.01 Electric 0.20 0.69 0.30 Inverter 0 0 0 Other 0.20 0.38 0.37	Pitch Mechanism 0 0.30 0.03 Brake 0.08 0 0 0 Shaft/Bearing 0.04 0.03 0 0 Gearbox 0.16 0 0.03 0.33 Generator 0 0.03 0.33 0.33 Hydraulic 0.32 0 0.27 Yaw System 0.32 0.08 Anemometry 0 0 0.01 Electronics 0.04 0.42 0.33 Electric 0.20 0.69 0.30 Inverter 0 0 Sensors 0.08 0.07 0.18 0.7 0.18 0.37	U	0.76		0.32
ake 0.08 0 0 aft/Bearing 0.04 0.03 0 arbox 0.16 0 0.03 nerator 0 0.03 0.33 draulic 0.32 0 0.27 w System 0.32 0.23 0.08 emometry 0 0 0.01	Brake 0.08 0 0 Shaft/Bearing 0.04 0.03 0 Gearbox 0.16 0 0.03 Generator 0 0.03 0.33 Hydraulic 0.32 0 0.27 Yaw System 0.32 0.23 0.08 Anemometry 0 0 0.01 Electronics 0.04 0.42 0.33 Electronics 0.20 0.69 0.30 Inverter 0 0 0 Other 0.20 0.38 0.37	Brake 0.08 0 0 Shaft/Bearing 0.04 0.03 0 Gearbox 0.16 0 0.03 Generator 0 0.03 0.33 Hydraulic 0.32 0 0.27 Yaw System 0.32 0.23 0.08 Anemometry 0 0 0.01 Electronics 0.04 0.42 0.33 Electronic 0.20 0.69 0.30 Inverter 0 0 0 Other 0.20 0.38 0.37	Rotor Brake	0	0	0
aft/Bearing 0.04 0.03 0 arbox 0.16 0 0.03 nerator 0 0.03 0.33 ydraulic 0.32 0 0.27 w System 0.32 0.23 0.08 nemometry 0 0 0.01	Shaft/Bearing 0.04 0.03 0 Gearbox 0.16 0 0.03 Generator 0 0.03 0.33 Hydraulic 0.32 0 0.27 Yaw System 0.32 0.23 0.08 Anemometry 0 0 0.01 Electronics 0.04 0.42 0.33 Electronics 0.04 0.42 0.33 Electronics 0.04 0.69 0.30 Inverter 0 0 0 Other 0.20 0.38 0.37	Shaft/Bearing 0.04 0.03 0 Gearbox 0.16 0 0.03 Generator 0 0.03 0.33 Hydraulic 0.32 0 0.27 Yaw System 0.32 0.23 0.08 Anemometry 0 0 0.01 Electronics 0.04 0.42 0.33 Electronics 0.04 0.42 0.33 Electronics 0.04 0.42 0.33 Electronics 0.04 0.42 0.33 Inverter 0 0 0 Sensors 0.08 0.07 0.18 Other 0.20 0.38 0.37	Pitch Mechanism	0	0.30	0.03
arbox 0.16 0 0.03 nerator 0 0.03 0.33 ydraulic 0.32 0 0.27 we System 0.32 0.23 0.08 memometry 0 0 0.01	Gearbox 0.16 0 0.03 Generator 0 0.03 0.33 Hydraulic 0.32 0 0.27 Yaw System 0.32 0.23 0.00 Anemometry 0 0 0.01 Electronics 0.04 0.42 0.33 Electric 0.20 0.69 0.30 Inverter 0 0 0 Other 0.20 0.38 0.37	Gearbox 0.16 0 0.03 Generator 0 0.03 0.33 Hydraulic 0.32 0 0.27 Yaw System 0.32 0.23 0.08 Anemometry 0 0 0.01 Electronics 0.04 0.42 0.33 Inverter 0 0 0 Sensors 0.08 0.07 0.18 Other 0.20 0.38 0.37	Brake	0.08	0	0
nerator 0 0.03 0.33 \draulic 0.32 0 0.27 w System 0.32 0.23 0.08 memometry 0 0 0.01	Generator 0 0.03 0.33 Hydrallic 0.32 0 0.27 Yaw System 0.32 0.23 0.08 Anemometry 0 0 0.01 Electronics 0.04 0.42 0.33 Electric 0.20 0.69 0.30 Inverter 0 0 0 Sensors 0.08 0.07 0.18 Other 0.20 0.38 0.37	Generator 0 0.03 0.33 Hydraulic 0.32 0 0.27 Yaw System 0.32 0.23 0.08 Anemometry 0 0 0.01 Electronics 0.04 0.42 0.33 Inverter 0 0 0 Sensors 0.08 0.07 0.18 Other 0.20 0.38 0.37	Shaft/Bearing	0.04	0.03	0
vdraulic 0.32 0 0.27 uw System 0.32 0.23 0.08 nemometry 0 0 0.01	Hydraulic 0.32 0 0.27 Yaw System 0.32 0.23 0.08 Anemometry 0 0 0.01 Electronics 0.04 0.42 0.33 Electric 0.20 0.69 0.30 Inverter 0 0 0 Sensors 0.08 0.07 0.18 Other 0.20 0.38 0.37	Hydraulic 0.32 0 0.27 Yaw System 0.32 0.23 0.08 Anemometry 0 0 0.01 Electronics 0.04 0.42 0.33 Electroic 0.20 0.69 0.30 Inverter 0 0 0 Sensors 0.08 0.07 0.18 Other 0.20 0.38 0.37	Gearbox	0.16	0	0.03
w System 0.32 0.23 0.08 nemometry 0 0 0.01	Yaw System 0.32 0.23 0.08 Anemometry 0 0 0.01 Electronics 0.04 0.42 0.33 Electric 0.20 0.69 0.30 Inverter 0 0 0 Sensors 0.08 0.07 0.18 Other 0.20 0.38 0.37	Yaw System 0.32 0.23 0.08 Anemometry 0 0 0.01 Electronics 0.04 0.42 0.33 Electric 0.20 0.69 0.30 Inverter 0 0 0 Sensors 0.08 0.07 0.18 Other 0.20 0.38 0.37	Generator	0	0.03	0.33
nemometry 0 0 0.01	Anemometry 0 0 0.01 Electronics 0.04 0.42 0.33 Electric 0.20 0.69 0.30 Inverter 0 0 0 Sensors 0.08 0.07 0.18 Other 0.20 0.38 0.37	Anemometry 0 0 0.01 Electronics 0.04 0.42 0.33 Electric 0.20 0.69 0.30 Inverter 0 0 0 Sensors 0.08 0.07 0.18 Other 0.20 0.38 0.37	Hydraulic	0.32	0	0.27
	Electronics 0.04 0.42 0.33 Electric 0.20 0.69 0.30 Inverter 0 0 0 Sensors 0.08 0.07 0.18 Other 0.20 0.38 0.37	Electronics 0.04 0.42 0.33 Electric 0.20 0.69 0.30 Inverter 0 0 0 Sensors 0.08 0.07 0.18 Other 0.20 0.38 0.37	Yaw System	0.32	0.23	0.08
ectronics 0.04 0.42 0.33	Electric 0.20 0.69 0.30 Inverter 0 0 0 Sensors 0.08 0.07 0.18 Other 0.20 0.38 0.37	Electric 0.20 0.69 0.30 Inverter 0 0 0 Sensors 0.08 0.07 0.18 Other 0.20 0.38 0.37	Anemometry	0	0	0.01
	Inverter 0 0 0 Sensors 0.08 0.07 0.18 Other 0.20 0.38 0.37	Inverter 0 0 0 Sensors 0.08 0.07 0.18 Other 0.20 0.38 0.37	Electronics		=	0.00
ectric 0.20 0.69 0.30	Sensors 0.08 0.07 0.18 Other 0.20 0.38 0.37	Sensors 0.08 0.07 0.18 Other 0.20 0.38 0.37	Electric	0.20	0.69	0.30
· · ·	Other 0.20 0.38 0.37	Other 0.20 0.38 0.37	Inverter	÷	0	v
	Overall Total 2.2 2.6 2.25	0				
verall Total 2.2 2.6 2.25		Overali 10tal 2.2 2.6 2.25	Overall Total	2.2	2.6	2.25
		frequencies 2.2 2.6 2.25	e frequencies	22	2.6	2 25



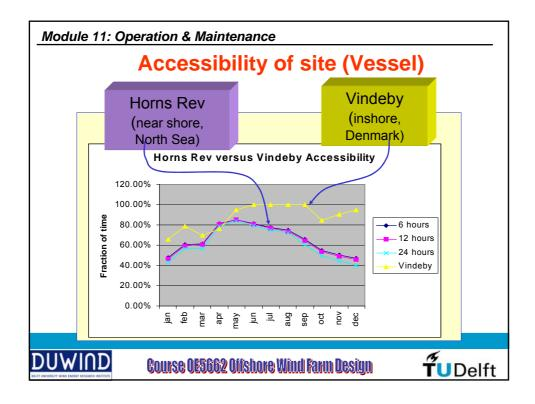


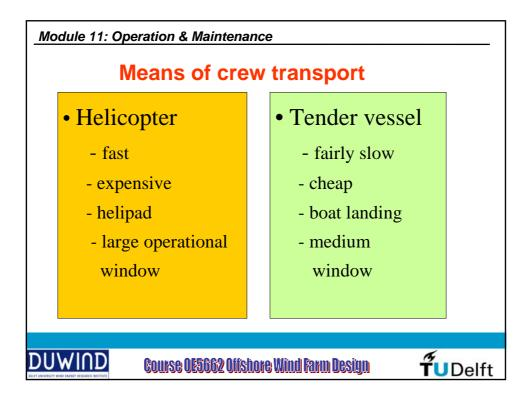







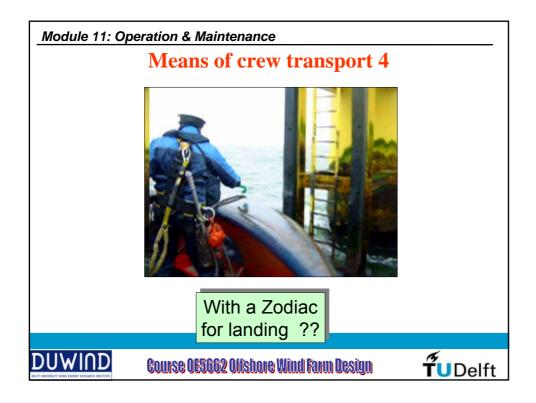
		Vir	ndeb	y DK	insho	ore					
	Oct	Nov	Dec	Jan	Feb	Mar	Apr	May	June	July	Total
Nominal Working Days	23	21	20	22	20	22	19	19	21	23	210
Bad Weather (Days)	1	1	0	2	4	5	4	0	0	0	17
Bad Weather (0.5 Day)	5	2	2	4	1	3	1	0	0	0	18
Lack of Transport	0	2	0	0	1.5	4	6	1	0	0	14.5
Inaccessible Days	3.5	4	1	4	6	10.5	10.5	1	0	0	40.5
% Total Time	15.2	19	5	18.2	30	47.7	55.3	5.3	0	0	19.3









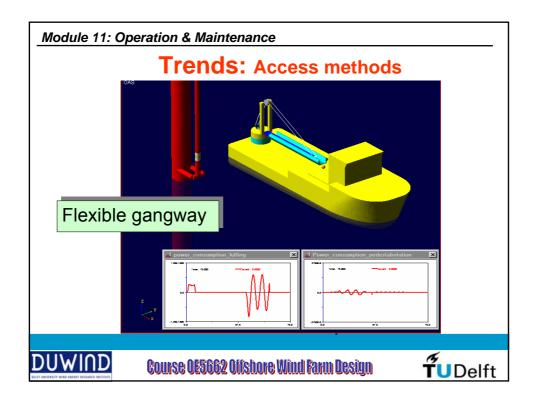





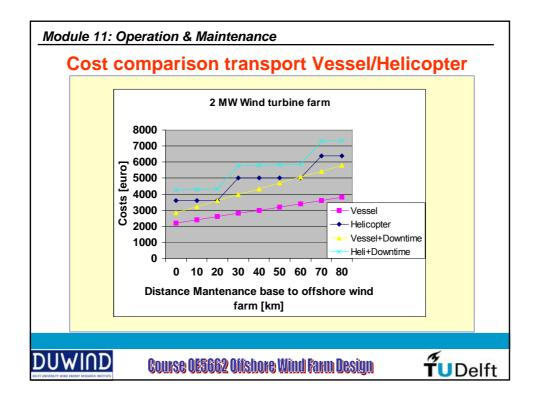


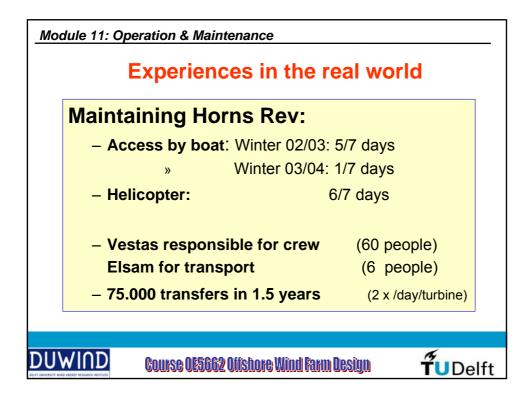


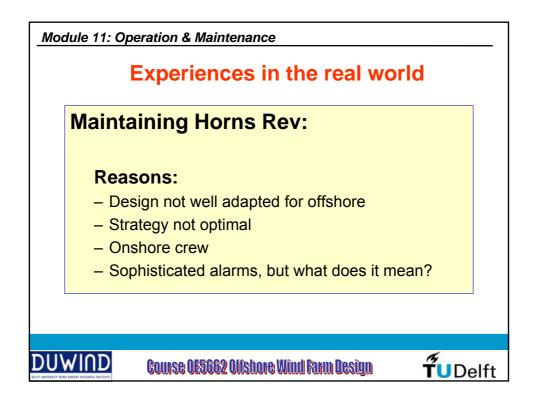


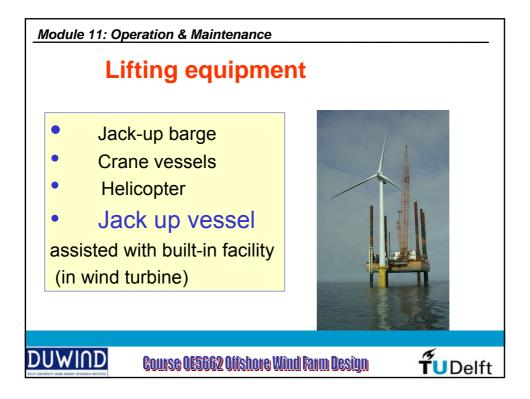













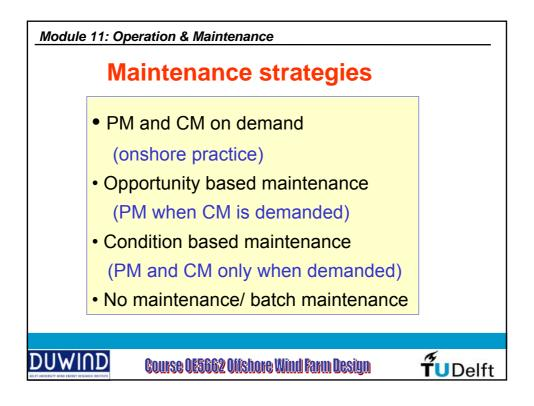


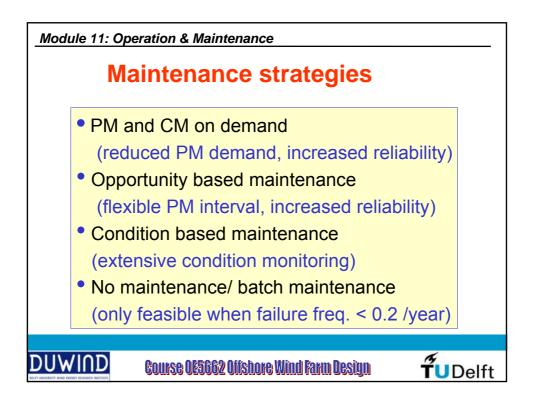


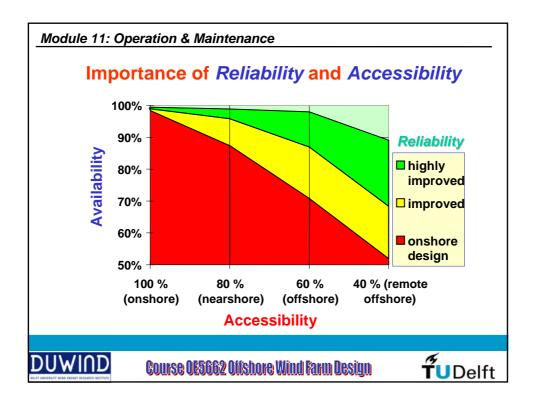


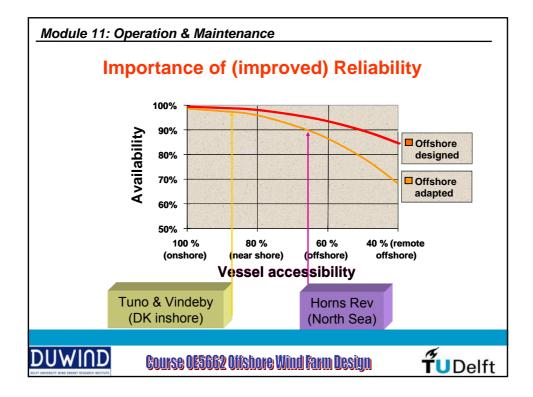


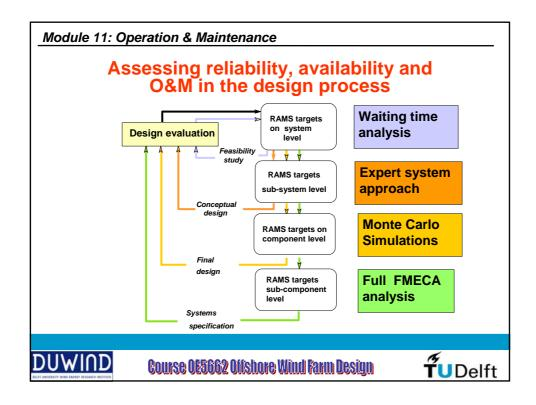


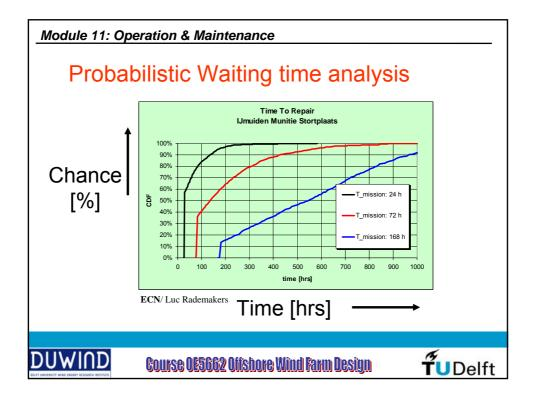


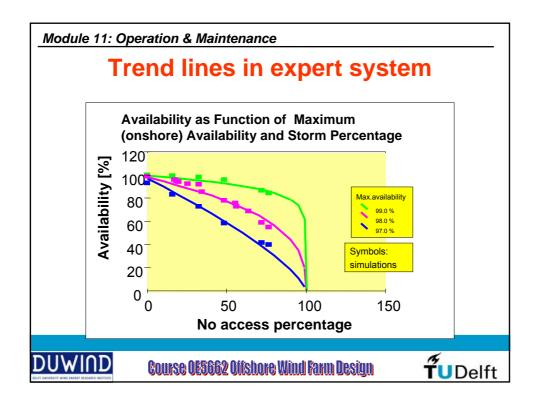


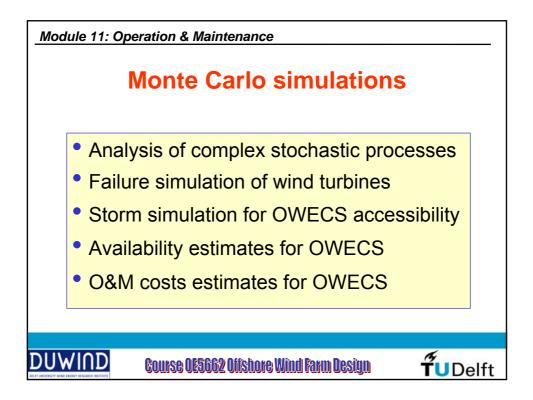


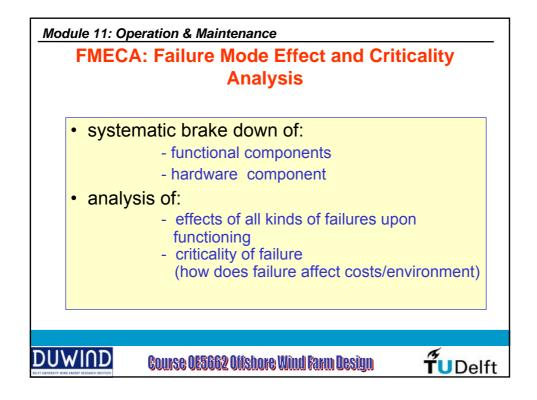


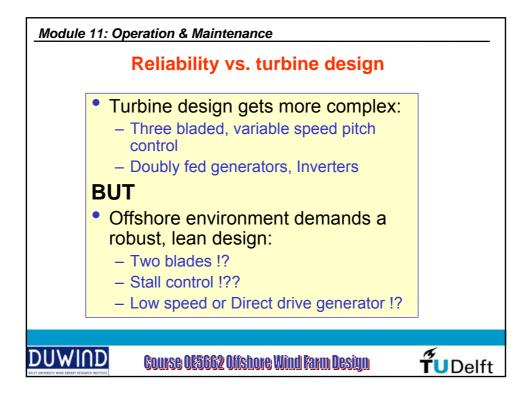


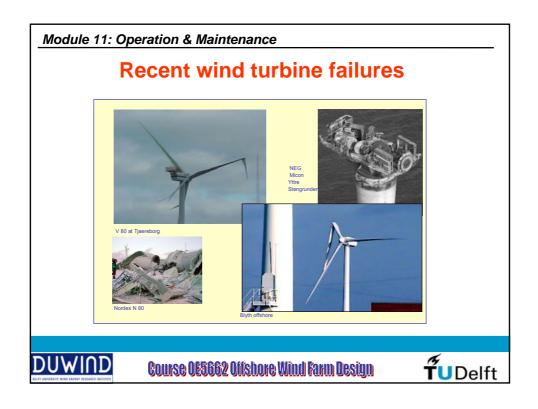


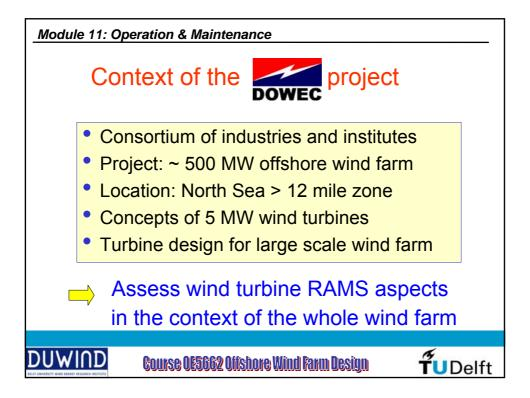


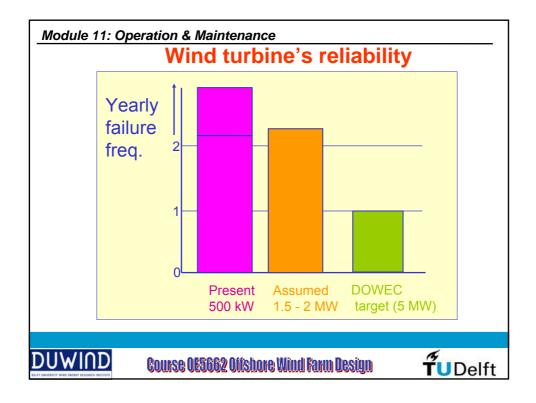






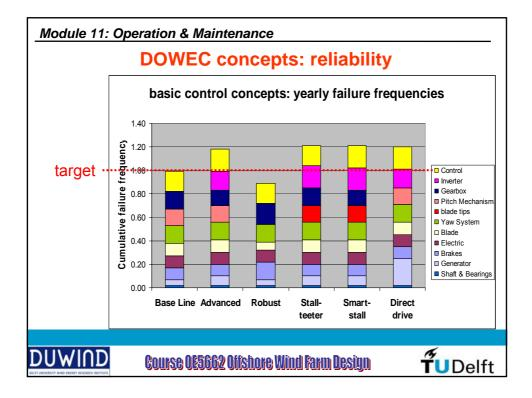


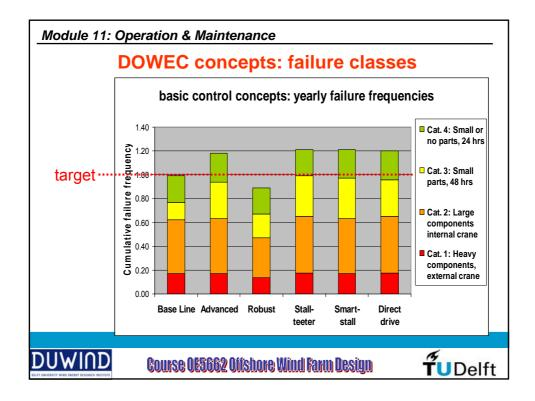


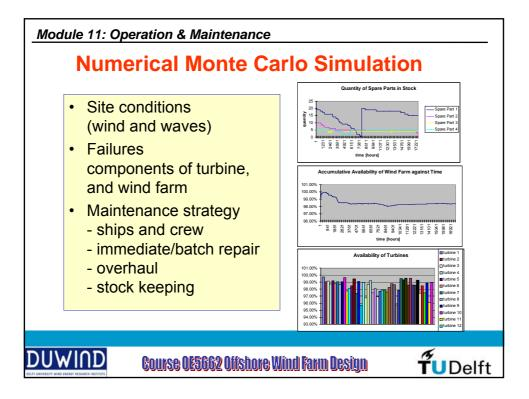


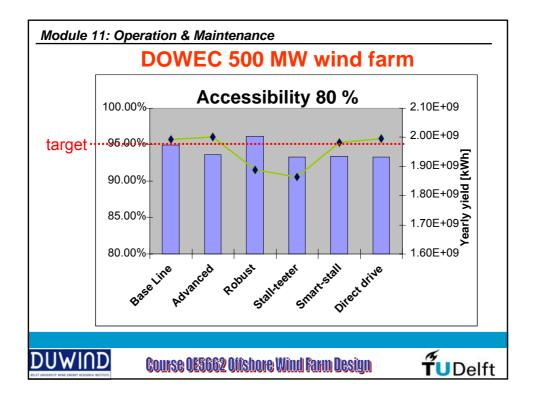
Modu	le 11: Operation & Maintena	ance	
	Reduction of	failure fr	equencies
	Components	factor	events/year
	 Electric system 	0.7	0.10
	Blades	0.7	0.07 / 0.11
	 Yaw System 	0.65	0.15
	 blade tips 	0.5	0.14
	Pitch Mechanism	0.5	0.13 / 0.14
	Gearbox	0.5	0.13 / 0.15
	Inverter	0.5	0.16
	 Control system 	0.5	0.15 / 0.19
DUW	Course 0E5662 Offs	hore Wind Farm D	Usiyn TU Delf

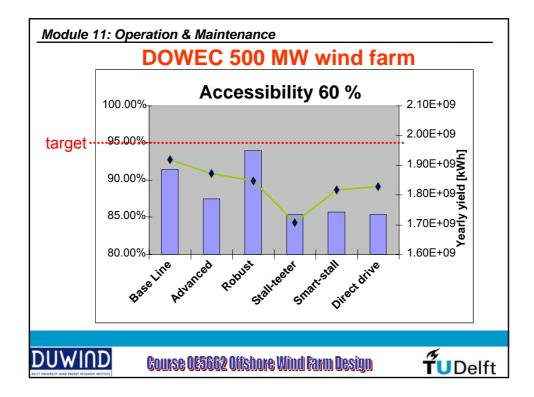
М	odule 11: Oj	peration & M	laintenance			
		D	OWEC c	oncepts		
	Base line	Advanced	Robust	Stall-teeter	Smart stall	Direct drive
	Active Stall	Pitch	Stall	Stall	Stall	pitch
	3 blades	3 blades	2 blades	2 blades	3 blades	3 blades
	2 speed	Var. speed	Fixed speed	Var. speed	Var. speed	Var. speed (full)
	Tubular tower	Tubular tower	Tubular tower	Truss tower	Tubular tower	Tubular tower
	Piled (tripod)	Piled (tripod)	Monopile	Gravity	Piled (tripod)	Piled (tripod)
	Up wind	Up wind	Up wind	Down wind (teetered hub)	Up wind	Up wind
	JMIND	Course OE	i <mark>662 Offshore V</mark>	Nind Farm Desi	ign í	Delft

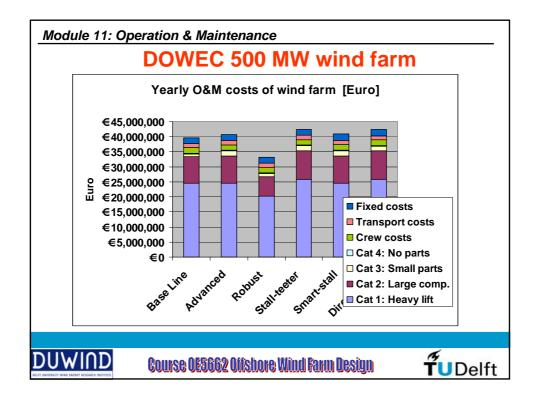


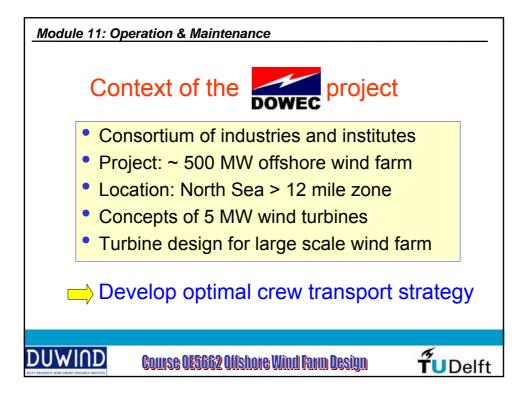


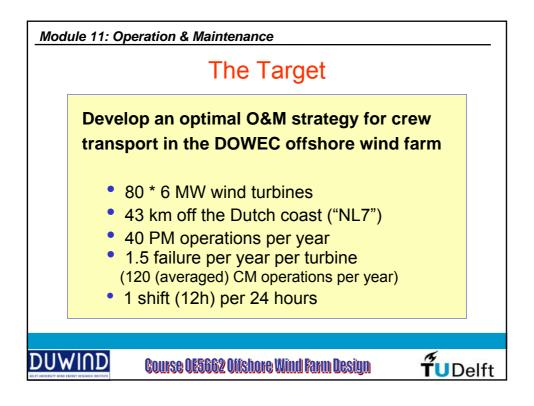




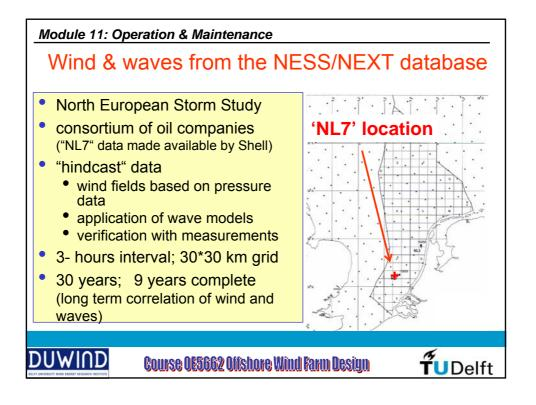


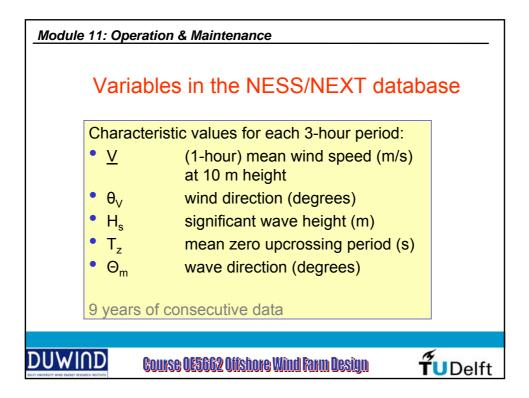


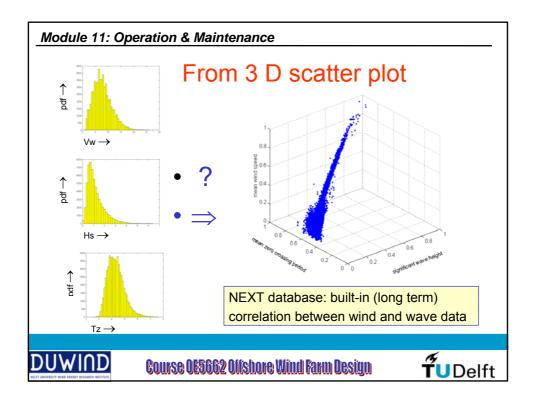


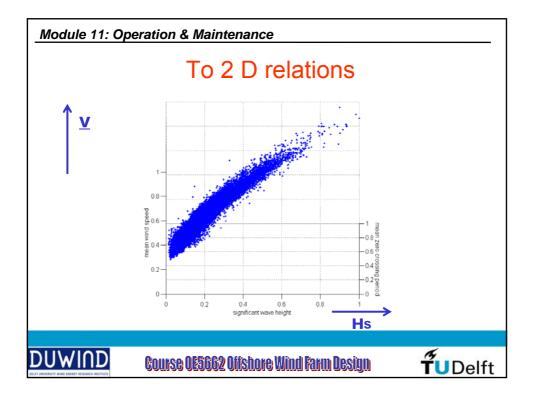


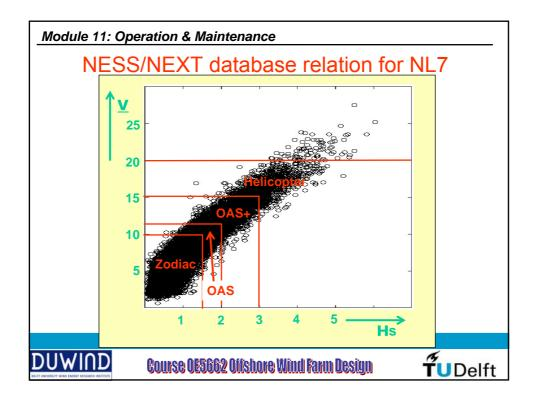
	Access syst	ems cor	sidered
No	Access system	Significant wave height [m]	Average (1-hour) wind speed [m/s]
1	Fictitious	0.75	N.A.
2	Rubber boat, jump onto ladder	1.5	10
3	Offshore Access System (OAS)	2	11.5
4	Offshore Access System + (optimistic assumption)	3	15
5	Helicopter	NA	20

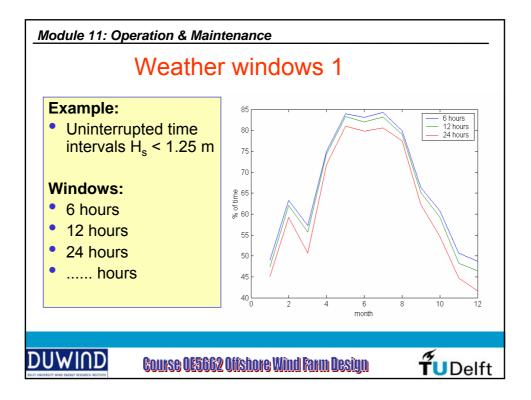


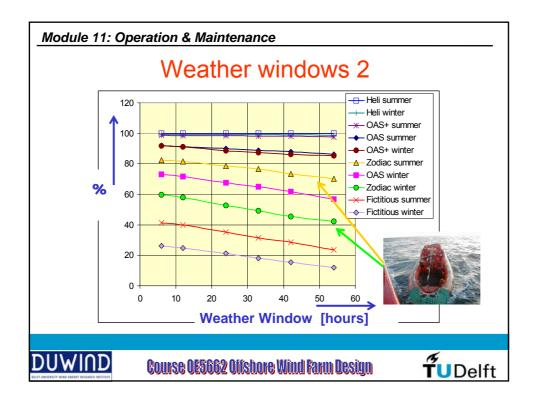


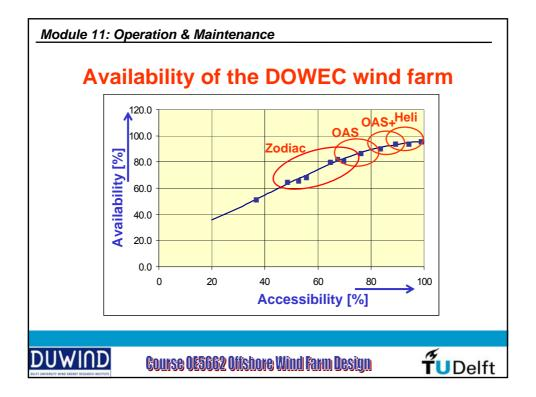


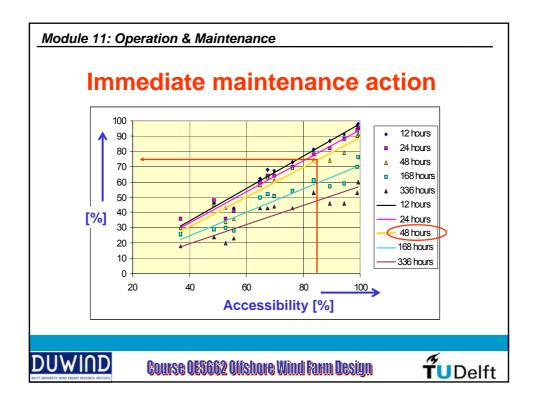


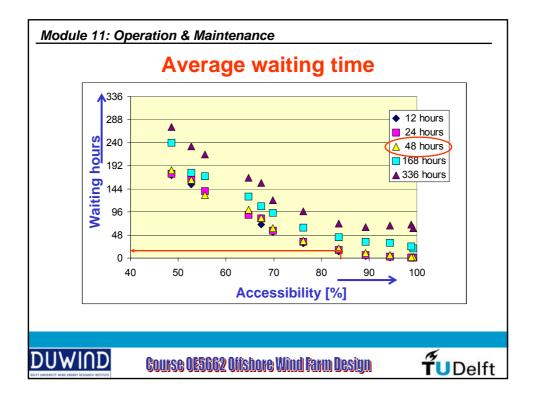












ov	VEC reference wind fa	ırm: one shift	with two cre
No	Access system	Accessibility [%]	Availability [%]
1	Fictitious	34	49
2	Rubber boat, jump onto ladder	71	83
3	Offshore Access System	84	91
4	Offshore Access System+ (optimistic assumption)	95	95
5	Helicopter	100	96

